



www.bafa.nl

J3C-H300 350Nm Smart Electric Valve Actuator

Type: J3C Model: H300

Available with actuator function: POWER OPEN - POWER CLOSE FAILSAFE

MODULATING FAILSAFE MODULATING

Feature rich $\mathbf{J} + \mathbf{J}$ multi-voltage smart electric actuator with LED status light and function conversion kits.



Overview

The J3C-H300 high voltage electric valve actuator from the electric actuator manufacturer J+J offers an impressive list of standard features that include protection against damage from over-torque or condensation, safety features, the ability to have it's standard on-off function changed with user friendly plug & play conversion kits, and a highly visible LED light to offer users continual actuator operational status feedback.

The J3C Failsafe electric actuator is the same on-off J3C actuator but with a simple to install, user friendly 'BSR' failsafe function conversion kit. The J3C BSR failsafe actuator can be set to fail open or fail closed.

The J3C Modulating electric actuator is the same on-off J3C electric actuator but this time with the quick and easy to install 'DPS' modulating function conversion kit. The J3C DPS modulating actuator can be controlled by either a 4-20mA or 0-10V control signal and provides feedback as standard.

The LED light remains constantly lit if the actuator is able to respond to remote commands - if it can't, it flashes. The sequence of the flashes indicates what the reason may be for it being unable to respond.

J3C-H300 Electric Actuator Specifications

Voltage range - automatic sensing		85-220 AC (1ph) or DC
Operating time (0-90° no load)		60 seconds
Maximum break torque		350 Nm (3097 lb.ins)
Maximum operating torque (run/ reseat)		300 Nm (2655 lb.ins)
Duty rating		75%
IP Rating (IEC 60529)		IP67
Working angle Standar	d (on request)	90° (180° or 270° options)
Mounting ISO:5211 x DI	N 3337	F07 & F10 x 22 star (std)
Motor switches		2 x SPDT micro switches
End of travel confirmation (volt free)		2 x SPDT micro switches
Heater		3.5W
Ambient temperature range		-20° to +70°C (-4 to +158°F)
Electrical connecting plugs		DIN 43650/ ISO4400 & C192
Weight		5.2kg
J3C-H300 Consumption		
110V AC At maximu	im torque	700mA (for power supply sizing x 2.

110V AC	At maximum torque	700mA (for power supply sizing x 2.5)
220V AC	At maximum torque	230mA (for power supply sizing x 2.5)

J3C Main features

IP67 Weatherproof, UV protected, corrosion resistant plastic housing.

LED light gives user continuous visual actuator status feedback - if the LED is flashing, there's a problem!

Many protective features as standard - such as over-torque and anti-condensation.

Multi-voltage capable, automatically sensed

Very user friendly and easy to install - all the electrical connections are external.

Unique plug & play function conversion kits create FAILSAFE & MODULATING function from a standard on-off electric actuator.

How this J3C electric 1/4 turn valve actuator works (on-off)

Electrically operated valves are driven by an electric actuator containing a motor and gearbox. On receipt of a continuous voltage signal (not pulse) the motor runs and, via a gearbox in the electric actuator, rotates the valve stem. The motor stops at the desired position (usually 0° or 90°) by an internal cam striking a micro-switch. The valve actuator remains in this position, with the voltage still applied continuously, until switched and a continuous voltage reversing signal (not pulse) is applied, which runs the motor in the opposite direction, reversing the rotation until a separate internal cam strikes a separate micro-switch and stop the motor.





Type: J3C Model: H300

Available with actuator function: POWER OPEN - POWER CLOSE FAILSAFE MODULATING **FAILSAFE MODULATING** Main features of the J3C electric actuator IP67 Weatherproof, UV protected, corrosion IP67 allows the J3C electric actuator to be submerged, the international standard IEC60529 states: Test duration is 30 minutes. resistant Polyamide housing. Ingress of water in harmful quantity shall not be possible when the enclosure is immersed in water under defined conditions of pressure and time (up to 1 m of submersion). The lowest point of enclosures with a height less than 850 mm is located 1000 mm below the surface of the water, the highest point of enclosures with a height equal to or greater than 850 mm is located 150 mm below the surface of the water. The J3C is therefore fully weatherproof. The LED light provides a continuous highly visible indication of the J3C electric LED light gives user continuous visual actuator actuator's operational status. If all is well, the LED is solidly lit. If it is blinking status feedback - if the LED is flashing, there's there is a problem and the J3C will not respond to remote commands - the a problem! sequence gives an indication of the likely cause. The 2 most common are: = Torque limiter has engaged (valve jammed?) 🗱 🔆 🔆 🗧 Actuator is in 'manual' mode Many protective features as standard - such Over-torgue protection is electronic, the J3C constantly measures the current as over-torque and anti-condensation. being drawn and compares it with pre-set parameters, if the current draw exceeds the parameter, the power is cut preventing mechanical damage to the actuator. An internal thermostatic heater, energised from the external power supplied to the power DIN connector, ensures the J3C's internal temperature remains above that at which condensation could form. The J3C-H300 valve actuator automatically senses the external power being Multi-voltage capable, automatically sensed applied and can accept any external voltage between 85V and 220V AC or DC Very user friendly and easy to install - all J3C-H300 mounting options are ISO5211 F07 or F10 with a 22mm female star electrical connections are external. drive. Electrical connections are made using external DIN plugs supplied with the J3C actuator eliminating the need to remove the actuators cover to connect. Unique plug & play function conversion kits Uniquely, the J3C electric actuator can have it's standard on-off functionality create FAILSAFE & MODULATING function changed by the installing of very user friendly plug and play function converfrom a standard on-off electric actuator. sion kits. See the following page for more details The J3C electric valve actuators are designed and manufactured by J+J in Spain. Manufactured in the EU by J+J J+J have been designing and manufacturing electric actuators for over 25 years and the J+J valve actuators are sold in more than 30 countries.

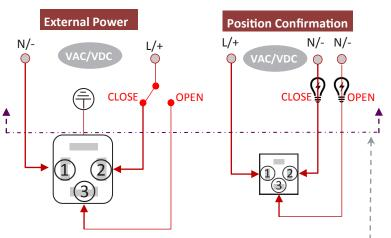
Type: J3C Model: H300

J3C Series Smart Electric Actuator

Electrical Wiring Connections

In J+J electric actuators all electrical connections are made externally using the external DIN plugs supplied with the actuator. There is no need to remove the valve actuator's cover to connect electrically. There are no terminals internally to connect to.

J3C ON-OFF & FAILSAFE WIRING (Same connection for either)



Note: Above line above is customer supplied



J3C ON-OFF ELECTRIC ACTUATOR

Standard function

Power open, power close. Stays put on loss of external power. Power remains on at all times.

J3C FAILSAFE ELECTRIC ACTUATOR

Fails to pre-set position on loss of external power

Power open, power close, fails to pre-set 'safe' position on loss of external power using internal industrial trickle charged rechargeable NiCad battery. Can be set to fail close (NC or normally closed) or fail open (NO or normally open) on loss of external power. The failsafe electric actuator moves to the position command applied at the time external power is restored.

J3C MODULATING ELECTRIC ACTUATOR

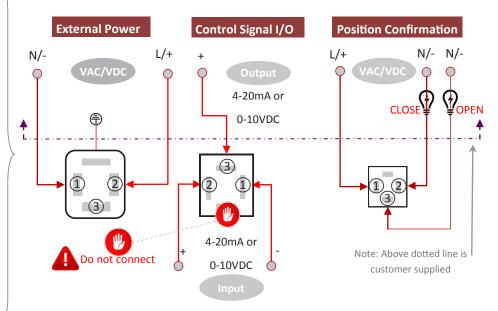
Movement proportional to input signal

Power is applied continuously. Movement of valve actuator is then controlled by an internally fitted digital positioner and is proportional to changes supplied in an input control signal. This input signal is typically 0-10VDC, or 4-20mA. An output signal is supplied as standard providing closed loop control. Fails closed on loss of control signal (or see configuration options below), stays put on loss of external power.

Configuration options:

- 1) Closes on loss of control signal
- 2) Opens on loss of control signal
- 3) Stays put on loss of control signal

J3C MODULATING WIRING



J3C FAILSAFE MODULATING ACTUATOR

Combination of failsafe & modulating kits above:

Uses battery failsafe system and digital positioner plug and play function conversion kits to provide fail to safe position function on loss of external power in a modulating application.

NOTE ON POWER SUPPLIES

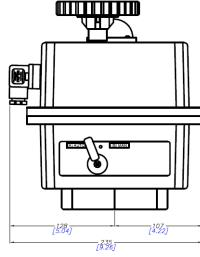
It is imperative that the power supply has sufficient capacity to drive the J3C electric actuator. Ensure that safety factor of 3 is used to cover inrush on start-up, and for increased draw over time as the brushed DC motor wears.

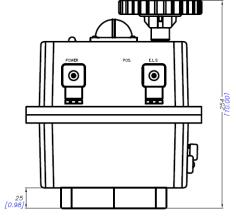




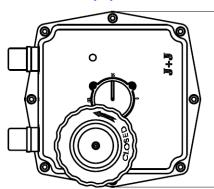
Type: J3C Model: H300

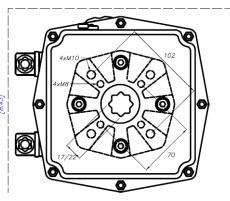
J3C-H300 Dimensions





mm Inch





J3C Materials of construction:

Housing	Anti-corrosive Polyamide
Fasteners	Stainless steel
Gears	Polyamide (speed reducing) & steel
Shaft	Stainless steel
Output drive	Zamac
Position indicator	Clear Polyamide

J3C Plug & Play function conversion kits:

Failsafe and/or modulating function is quick and easy to achieve in the J3C smart electric actuator by the fitting of the user friendly failsafe and/or modulating plug & play function conversion kits to the standard on-off J3C smart valve actuator. When actuated valves are ordered with failsafe, modulating or failsafe modulating function, J+J install and test the plug and play function conversion kits. They can however easily be retro-fitted to J3C smart electric actuators should the on-off function requirement, supplied as standard, change.

Fitting both plug and plug function conversion kits creates failsafe modulating functionality.



BSR plug & play kit for **J3C** creates a **FAILSAFE** ELECTRIC ACTUATOR



DPS plug & play kit for **J3C** creates a MODULATING ELECTRIC ACTAUTOR



technische import

www.bafa.nl

0314-344342