

technische import

Productinformatie



BAFA.NL



A.u.K. Müller

Solenoid valves Control valves Special valves and systems

A.u.K. Müller GmbH & Co. KG Dresdener Str. 162 D-40595 Düsseldorf/Germany

Tel.: +49(0)211-7391-0 Fax: +49(0)211-7391-281

e-mail: info@akmueller.de Internet: www.akmueller.de

Characteristics

- outlet pressure adjustable, factory presettable
- balancing of inlet pressure
- suitable for hot water up to 90°C
- ambient temperature up to 70°C
- reduced noise of flow
- compact design
- design in allusion to EN 1567
- long term performance capability by the use of high quality materials

Series 42.010.000



Description

The pressure regulator converts variable inlet pressure into a lower, constant outlet pressure. It can be used to protect equipment from high or inconsistent incoming medium pressure.

This reduced and constant outlet pressure also enables a constant flow rate to be achieved independently of the incoming pressure. The orifice used to maintain this constant flow rate should be placed immediately after the pressure reducer. The pressure can easily be adjusted within the regulators specification range and is ideal for applications that require a constant flow rate or a specific timed volume delivery.

To ensure operation and long reliability of the pressure regulator it is recommended that a dirt strainer is fitted to the inlet. Check valves or solenoid valves can be placed downstream of the regulator.

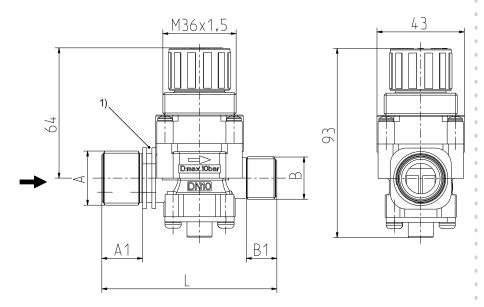
Applications

- pressure reducing
- flow rate regulation
- protection of pressure caused damages of pipework downstream



A.u.K. Müller

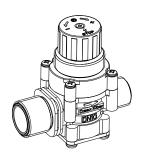
Series 42.010.000



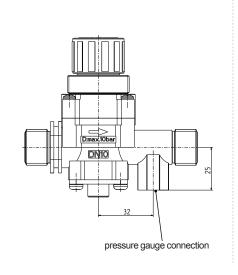
Technical Data							
Туре	pressure reducer						
Construction	single chamber straight						
Fitting position	any, direction of flow marked by arrow						
Media	cold and heated potable water and physically and chemically similar media						
T-Medium	90	°C max.					
T-Ambient	70	°C max.					
DN	10	mm					
p-Operating	3 - 10	bar (min. 2 bar above outlet pressure)					
p-Outlet	1-8	bar					
Cv-value	25	l/min					
Attachment	Using flange or center nut M 36 x 1.5						

1) Fixing groove

Materials					
Valve body	PA 66 glass fibre reinforced				
Spring and other metal parts	stainless steel				
Membrane and sealings	EPDM				



Options								
Material	Inlet		Outlet		Length			
	ØA	A1	ØB	B1	L			
PA 66	G 3/4	20	G 1/2	15	86			
PA 66	G 3/8	13	G 3/8	13	77			
PA 66	G 3/4	20	G 3/4 female gland nut	20	88			
PA 66	G 3/4	20	G 1/2	15	106	pressure gauge connection G 1/4		
PA 66	G 1/2	15	G 1/2	15	101	pressure gauge connection G 1/4		
PA 66	G 3/4	20	G 1/2	15	106	pressure gauge connection M10 x 1		
PA 66	G 3/4	20	G 3/4 female gland nut	42	107,5	pressure gauge connection G 1/4		
PA 66	G 3/4	20	G 3/4	18	109	pressure gauge connection G 1/4		





Series 42.010.000

Outlet pressure adjustment



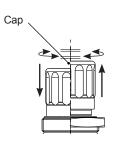
Please make sure that the pressure regulator is not bended during installation:

- Please support connections properly
- Please align connections properly

Outlet pressure adjustment

- Release screw in middle of the cap
- Unlock the cap by pulling
- Set the desired output pressure by turning the cap
- Press back cap into the locking position
- Tighten again the screw in the cap middle slightly

Upon delivery, the outlet pressure is factory set at 3 bar. Custom presets are available on request.





BAFA.NL