

technische import

Productinformatie



BAFA.NL

Direct acting solenoid valve, DN 10 media separated



A.u.K. Müller

Solenoid valves Control valves Special valves and systems

A.u.K. Müller GmbH & Co. KG Dresdener Str. 162 D-40595 Düsseldorf/Germany

Tel.: +49(0)211-7391-0 Fax: +49(0)211-7391-281

e-mail: info@akmueller.de Internet: www.akmueller.de

Characteristics

- direct acting
- normally closed (NC)
- internal plunger assembly medium separated
- low pressure range of up to 60 mbar
- solenoid replaceable while medium circuit remains untouched, solenoid rotatable 4 x 90°
- suitable for hot water up to 98°C
- long term performance capability
- high operating safety by the use of high quality materials and 100% final testing of the products

Series 01.010.127



Description

This 2/2-way solenoid valve has a 10 mm orifice and is designed for use with potable water and physically and chemically similar media. It is suitable for use in low pressure applications such as controlling flow from a tank and can handle a maximum pressure head of 60 cm.

The valve is direct acting in operation, normally closed (NC) and the internal plunger assembly is separated from the medium.

These valves have a single body chamber. Coils are available in all common voltage and frequency ranges.

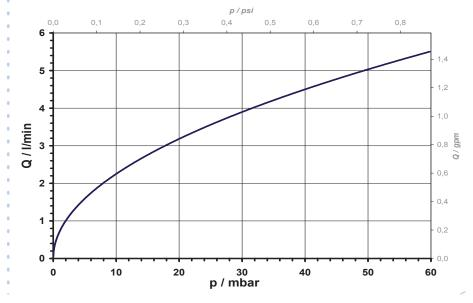
A high level of electrical operating safety is achieved through its insulation class F which can be supported by an integral protective circuit.

The use of high quality insulation materials enables a 100 % duty cycle is be achieved, even at high medium temperatures. For example, the valve body is reinforced with glass fibre to enable use with hot water. Protection against corrosion of inner parts exposed to the medium is achieved by a separating membrane.

Applications

- dosing systems
- low pressure applications
- cleaning equipment
- industrial appliances

typical performance curve



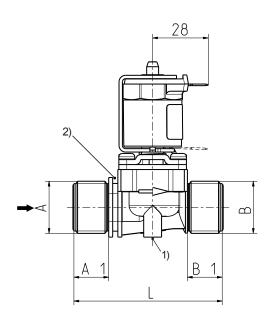


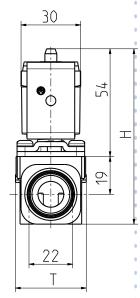
Direct acting solenoid valve, DN 10 media separated



A.u.K. Müller

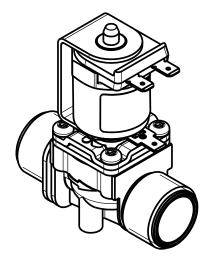
Series 01.010.127





- 1) Fixing possibility for self tapping screw Ø 4,2 $\,$
- 2) Fixing groove

Materials				
Valve body	PA 66 glass fibre reinforced PPE on request PEI on request (T-medium max. 30 °C)			
Plunger guide	stainless steel			
Plunger and spring	stainless steel			
Membrane and sealings	VMQ EPDM on request			
Coil coating	PBT,PET or epoxy resin			
Filter (inlet)	stainless steel POM on request			



Teo	chnical	Data	à l		
Туре	solenoid valve				
Construction	2/2-way single chamber straight valve, direct activated				
Function	NC (normally closed)				
Fitting position	any, preferably with coil upwardly				
Media	cold and heated potable water and physically and chemically similar media				
T-Medium	98	°C max.			
T-Ambient	50	°C max	ζ.		
DN	10	mm			
p-Operating	0 - 60	mbar			
Coil type	MS.006, MS	S.024, MS.025			
Nominal voltages	220 - 240 120 42 24 24	VAC VAC VAC VAC VDC	50-60 Hz 50-60 Hz 50 Hz 50/60 Hz		
	other voltages on request				
Voltage tolerance	+10% -15%				
Duty cycle	100%				
Nominal power	8,5 W	V 13 VA (AC only)			
Protection Type	IP 00 up to IP 68				
Coil connections	flat tabs 6,3 x 0,8 mm plug socket according to EN 175301-803 (IP65), several cable connections (IP67, IP68)				
Insulation class	F	according to EN 60730			
Protection class	I	according to EN 60730 (for incorporation in class I)			

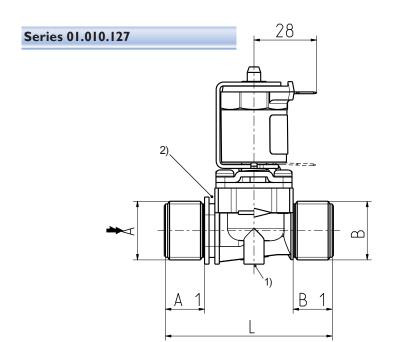
Options

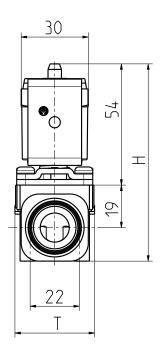












- 1) Fixing possibility for self tapping screw Ø 4,2 2) Fixing groove

C			

Material	Inlet		Outlet		Length	Height	Depth
	ØA	A1	ØB	B1	L	Н	Т
PA 66	G 3/4	18,0	G 3/4	18,0	76,0	88,0	36,0
PA 66	G 1/2	15,0	G 1/2	15,0	70,0	88,0	36,0
PA 66	G 3/8	13,0	G 3/8	13,0	66,0	88,0	36,0
PA 66	G 3/4	18,0	G 1/2	15,0	73,0	88,0	36,0
PA 66	G 3/4	18,0	G 3/8	13,0	71,0	88,0	36,0
PA 66	G 1/2	15,0	G 3/4	18,0	73,0	88,0	36,0
PA 66	G 1/2	15,0	G 3/8	13,0	68,0	88,0	36,0
PA 66	G 3/8	13,0	G 3/4	18,0	71,0	88,0	36,0
PA 66	G 3/8	13,0	G 1/2	15,0	68,0	88,0	36,0
PA 66	G 3/4 (no fixing clip possible)	10,0	G 3/4	10,0	55,0	88,0	36,0
PPE beige	G 1/4 x 10 female	13,0 nozzle	G 1/4 x 10 female	13,0 nozzle	66,0	88,0	36,0
PPE	G 3/8	13,0	G 3/8	13,0	66,0	88,0	36,0
PA 66	G 3/4	18,0	G 3/4	10,0	68,0	88,0	36,0
PA 66	G 3/8	13,0	12,0 nozzle	15,5	70,0	88,0	36,0
PPE grey	12,0 nozzle	17,0	12,0 nozzle	17,0	74,0	88,0	36,0
PA 66	G 3/4	14,5	G 3/4	14,5	69,0	88,0	36,0
PA 66	G 3/4	18,0	G 1/2	13,5	77,0	88,0	36,0
PA 66	G 3/4	18,0	G 3/4 clamping nut	16,0	74,0	88,0	36,0
PA 66	G 3/4 clamping nut	16,0	G 3/4	18,0	74,0	88,0	36,0
PA 66	G 3/8	13,0	G 3/4 clamping nut	16,0	70,0	88,0	36,0
PA 66	G 3/4	18,0	12,0 nozzle	15,5	75,0	88,0	36,0
PA 66	G 3/4	18,0	15,0 JG	30,0	90,0	88,0	36,0
PA 66	15,0 JG	30,0	G 3/4	18,0	88,0	88,0	36,0
PPE black	G 1/2	15,0	G 1/2	15,0	70,0	88,0	36,0
PPE black	G 3/4	18,0	G 3/4	18,0	76,0	88,0	36,0



BAFA.NL