

technische import

# Productinformatie



A.U.K. MÜLLER GMBH & CO. KG



#### 2/2-way drain valves NO, DN 50, IP 65, IP 68

#### Series 04.050.916



Valve body: PPE

Valve body: PVDF

Valve body: Stainless steel

#### Applications

- Industrial washing machines and dishwashers
- Cleaning devices for medical equipment Cleaning and disinfection systems in the dairy industry and process engineering

#### A. u. K. Müller

Solenoid valves Control valves Special valves and systems

A.u.K. Müller GmbH & Co. KG Dresdener Str. 162 D-40595 Düsseldorf/Germany

Tel.:	+49(0)211-7391-0
Fax:	+49(0)211-7391-281

e-mail: info@akmueller.de Internet: www.akmueller.de

#### Characteristics

- Direct acting
- Protection type IP 68 using cable, respectively IP 65 using connector
- Normally open (NO)
- Potted coil
- Coil system protected against corrosion by separation to medium by membrane
- Optional valve body made of PVDF or stainless steel and FKM membrane for higher resistance to chemicals
- Optional flush spout on valve body
- Long term performance capability
- Maximum medium
- temperature 98 °C (208 °F)
- No minimal pressure required
- Suitable for spray- and jet water
- UL approved versions available
- High operating safety by the use of high quality materials and 100% final testing of the products

#### Description

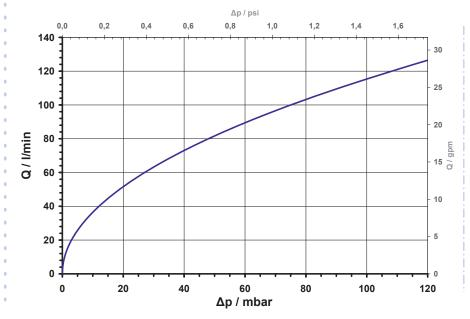
2/2-way direct acting dump valve of nominal diameter DN 50 for controlling low aggressive media, such as cleaning or disinfection agents, direct acting with normally open operation mode NO (normally open).

Valves of this type are medium separated having a single chamber valve body with the inlet at ninety degrees to the outlet. They can be manufactured in various materials and equipped with threaded or hose connections. Electrical operating safety is achieved by insulation class F and supported by an integrated protective circuit.

Protection type IP 68 is achieved in conjunction with cable connection, IP 65 by using a mounted connector.

Valve housing made of PPE or stainless steel are suitable for hot water. Valve housing made of PVDF have a higher resistance to chemicals where stainless steel has both features.

The smooth internal shape improves liquid flow and avoids dirt traps. The valve bodies can be equipped with an additional flush spout.



#### Typical performance curve



#### 2/2-way drain valves NO, DN 50, IP 65, IP 68



#### Series 04.050.916



Valve body: PPE



Thickness of the mounting flange for all valve bodies: 5 mm (0.197 in)

Valve body: PVDF



Valve body: Stainless steel

Materials					
Valve body	PPE, PVDF, stainless steel				
Plunger guide	Stainless steel				
Plunger and spring	Stainless steel				
Flush spout	Stainless steel				
Membrane and sealings	EPDM FKM				
Coil coating	PBT PU potting				

The combination of stainless steel valve body and FKM membrane is particularly recommended for use in sterilization and disinfection equipment.

AFA.NL

n

#### **Optional flush spout**

5.

#### Technical Data

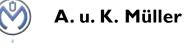
Туре	Drain valve	•		
Construction	2/2-way-solenoid valve, direct acting			
Function	NO (normally open)			
Fitting position	Solenoid p	ointing upwa	ards	
Media	Low aggressive media, such as cleaning or disinfection agents within potable water			
T-Medium PPE Stainless steel PVDF	98 (208) 98 (208) 50 (122)	°C (°F) max. °C (°F) max. °C (°F) max.		
T-Ambient	60 (140)	°C (°F) max.		
DN	50 (1.969)	mm (in)		
p-Operating	0 - 120 (0 - 1.74)	mbar (psi)		
Coil type	MS.010 integrated protection circuit (high voltage peak limitation) and rectifier			
Nominal voltage	12 24 24 110 200-240 400	V DC V DC V AC/DC V AC/DC V AC/DC V AC/DC	*)	
Voltage tolerance	±10%			
Duty cycle	100 % 50 % of 10 min. at 400 V AC/DC			
Nominal power	24	W		
Protection Type	IP 68	With cable according to EN 60529		
	IP 65	With plug socket according to EN 175301-803		
Insulation class	F	According to EN 60730		
Protection class	I	According to EN 60730 (for incorporation in class I)		
	,			



#### \*) Exception:

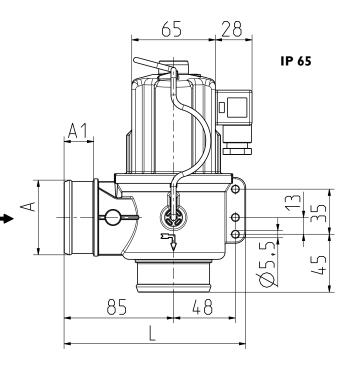
Depending on the required connection type, the rectifier for version 24 V AC/DC is located within a grey plug or within a sealed housing in line with the cable.

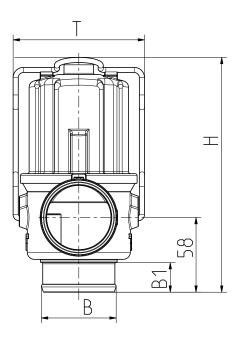
	KL
Standard cable length (IP 68 only)	1000 mm (39.370 in)
Other cable length on request	

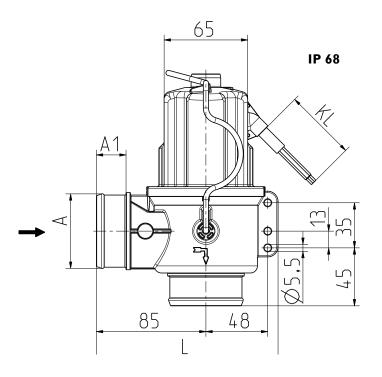


#### Series 04.050.916

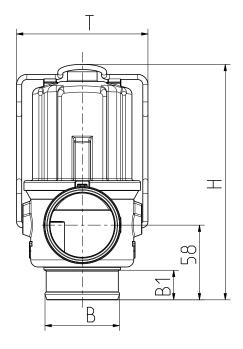
Options								
Material	ØA	A1	ØВ	B1	L	Н	Т	
	G2	23 (0.906 in)	Nozzle 2"	23 (0.906 in)	141 (5.551 in)	185 (7.283 in)	103 (4.005 in)	
	G 2		G 2					
	Nozzle 2"		Nozzle 2"					
	Nozzle 2"		G2					







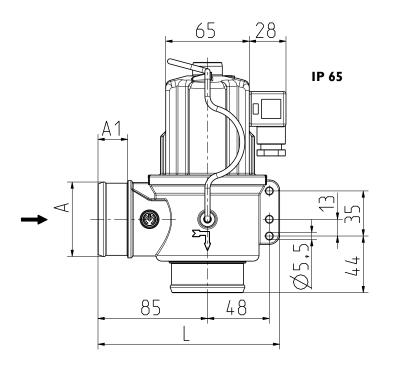
**BAFA.NL** 

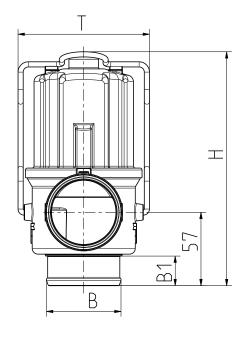


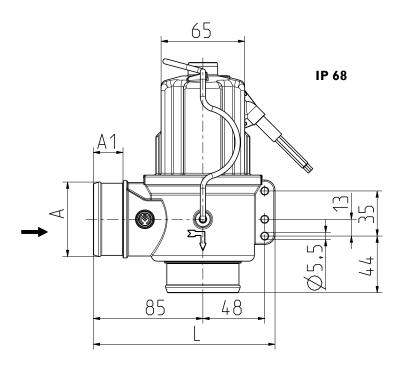
#### A. u. K. Müller

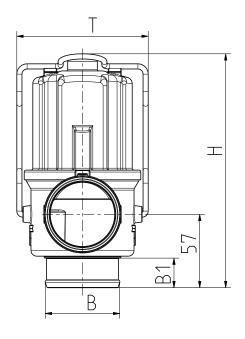
#### Series 04.050.916

Options							
Material	ØA	A1	ØВ	B1	L	Н	Т
Stainless steel on request	G2	23 (0.906 in)	Nozzle 2"	23 (0.906 in)	141 (5,551 in)	185 (7.283 in)	103 (4.055 in)
	G2		G 2				
	Nozzle 2"		Nozzle 2"				
	Nozzle 2"		G2				









# **BAFA.NL**

### technische import

bafa

Nijverheidsweg 11 7005 AS Doetinchem T. +31 (0) 314-344342 E. info@bafa.nl

## BAFA.NL