

technische import

Productinformatie



BAFA.NL

Series 21.013.126



Description

Servo-controlled valve nominal diameter DN 13, which closes by means of buoyancy of a floater to control level in tanks.

If liquid is drained from the tank, the float valve refills automatically and closes when the maximum level has been reached.

While water level and floater rises, the flow into the tank is throttled proportional to the levers position.

An overflow of small tanks will be prevented during the initial filling.

Valves of this design are single chamber straight valves.

The valve, having a glass fibre reinforced polyamid housing and can be manufactured with various connections and is suitable up to 60 °C by using a PE-floater.

Applications

- tank filling
- high pressure cleaning devices (system separation according to EN 1717)
- washing systems
- irrigation systems
- ice machines
- industrial appliances

(%)

A.u.K. Müller

Solenoid valves Control valves Special valves and systems

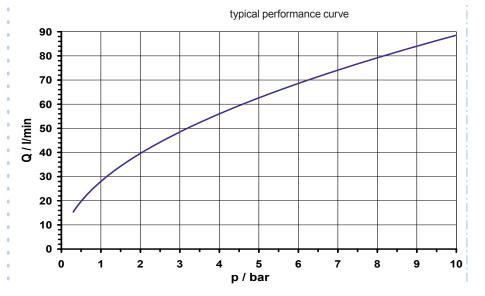
A.u.K. Müller GmbH& Co. KG Dresdener Str. 162 D-40595 Düsseldorf/Germany

Tel.: +49(0)211-7391-0 Fax: +49(0)211-7391-281

e-mail: info@akmueller.de http://www.akmueller.de

Characteristics

- proportional behaviour (flow depends on position of float lever)
- servo-controlled
- operation largely independent from inlet pressure
- easy to assemble and service
- compact design
- suitable for heated water up to 60 °C
- floater adjustable on thread rod
- thread rod can be shortened at predetermined breaking points
- different lever lenghts available
- high operating safety through the use of high quality materials and 100% final testing of the products

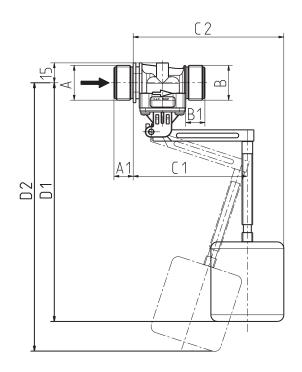


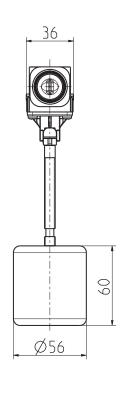
Product Float valve, DN 13 In Tormation



A.u.K. Müller

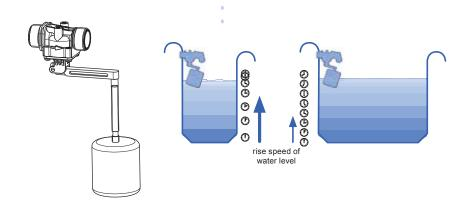
Series 21.013.126





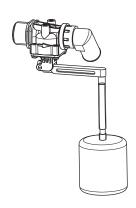
Technical Data				
Туре	float valve			
Construction	2/2-way single chamber straight valve , servo-controlled			
Function	closed by buoyancy of float body			
Fitting position	floater pointing downwards			
Media	cold and heated potable water and physically and chemically similar media			
T-Medium	30 60	°C polystyrene °C PE		
T-Ambient	as per T-Medium			
DN	13	mm		
p-Operating	0,3 - 10,0	bar		
Cv-value	28	I/min		
Flow regulator	on request			
Float cylinder	position adjustable			

Materials			
Valve body	PA 66 glass fibre reinforced		
Metal parts in medium	stainless steel		
Membrane and sealings	EPDM		
Float cylinder	polystyrene PE-foam on request		
Float lever	POM		
Filter	POM (at inlet) stainless steel on request		



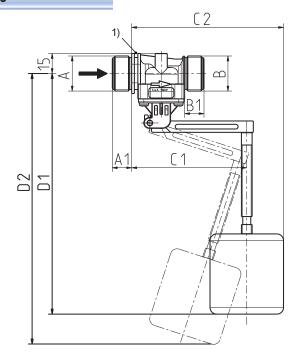
			Options
Lever dimensions	a)	b)	
D1	113	180	
D2	131	203	
C1	57	86	
C2	85	114	

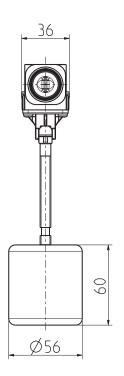
Elbow nozzle





Series 21.013.126





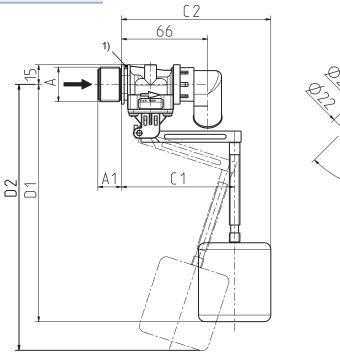
1) Fixing groove

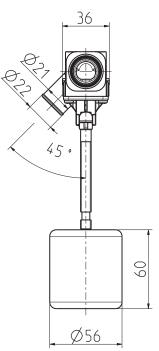
Options

Mark 2-1	1.1.4		0.41.4	
Material	Inlet		Outlet	
	ØA	A1	ØB	B1
PA 66	G 1/2	15,0	G 1/2	15,0
PA 66	G 1/2	15,0	19,5 nozzle	25,5
PA 66	G 3/4 (no fixing clip possible)	10,0	G 3/4	10,0
PA 66	G 3/4	14,5	G 3/4	14,5
PA 66	G 3/4	14,5	G 3/4	18,0
PA 66	G 3/4	14,5	19,5 nozzle	25,5
PA 66	G 3/4	18,0	G 3/4	14,5
PA 66	G 3/4	18,0	G 3/4	18,0
PA 66	G 3/4	18,0	19,5 nozzle	25,5
PPE	G 3/4	18,0	19,5 nozzle	25,5
PPE	.75-11.5 NH	18	19,5 nozzle	25,5



Series 21.013.126





1) Fixing groove

Material	Inlet	
	ØA	A1
PA 66	G 1/2	15,0
PA 66	G 3/4	14,5
PA 66	G 3/4	18,0





BAFA.NL