

technische import

## Productinformatie



**BAFA.NL** 

## Dispense valve, DN 8

#### A.u.K. Müller

Solenoid valves Control valves Special valves and systems

A.u.K. Müller GmbH& Co. KG Dresdener Str. 162 D-40595 Düsseldorf/Germany

Tel.: +49(0)211-7391-0 Fax: +49(0)211-7391-281

info@akmueller.de http://www.akmueller.de

#### Characteristics

- direct controlled
- plunger separated by diaphragm from medium
- removable outlet nozzle
- long term performance capability
- flow rate adjustable (flow regulation screw)
- suitable for food and hot water appliances
- works from zero pressure
- similar hydraulic performance for AC or DC
- other hydraulic connections on request
- complete drainage of valve outlet after shut
- easy to assemble and service
- coil change without opening of medium circuit, coil can be mounted 4 x 90°
- high operating safety through the use of high quality and 100% final testing of the products
- certificates: UL, NSF, WRAS

#### series 46.008.104



#### Description

2/2-way solenoid valve of nominal diameter DN 8 for liquid dispense. This valve is direct controlled and normally closed (NC).

Valves of this design are medium separated seat valves, where the plunger is separated by a diaphragm from the medium. The valve outlet nozzle is removable.

This valve can be manufactured with a variety of customised connections in DC or AC voltage. Low power or PPM triggering can be used.


Electrical operating safety is achieved by PBT coating of the coil and can be supported by an additional protection circuit.

The valve is available in different PSU valve body types and is distinguished primarily by its food grade and hot water capability.



tank or boiler draining

automatic animal feeding equipment



valve body

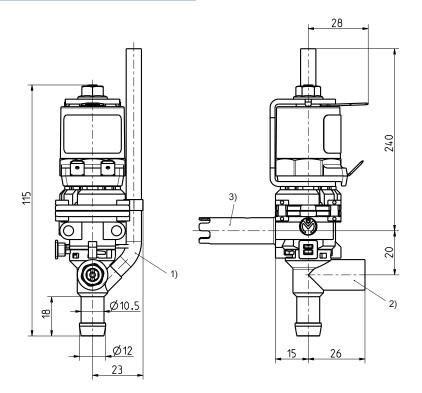
outlet nozzle

# Product Dispense valve, DN 8 To modulo n

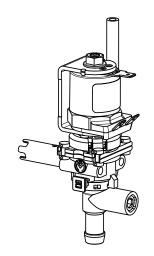


#### A.u.K. Müller

#### series 46.008.104



Materials			
Valve body	PSU		
Plunger guide	stainless steel		
Plunger	stainless steel		
Membrane	VMQ FMQ (on request)		
Sealings	VMQ		
Coil coating	PBT, PET or epoxy resin		



		<u> </u>		
Technical Data				
Туре	dispense valve			
Construction	2/2-way single chamber valve inlet ninety degree to the outlet, direct acting			
Function	NC (normally closed)			
Fitting position	coil pointing upwards			
Media	cold and heated potable water and physically and chemically similar media			
T-Medium	98	°C max.		
T-Ambient	70	°C max.		
DN	8	mm		
Flow	adjustable at nozzle			
p-Operating	0 - 60	mbar		
Coil type	MS.006			
Nominal voltagea	230 110 24 24	V AC V AC V AC V DC	50/60 Hz 50/60 Hz 50/60 Hz	
	other voltages on request			
Voltage tolerance	+10% -15%			
Duty cycle	AC 50% (cycle 1 min) DC 100%			
Nominal power	9,5 W	16,4 VA (AC only)		
Protection type	IP 00	higher IP-classes on request		
Coil connection	flat tabs 6,3 x 0,8 mm (others on request)			
Insulation class	F	according to EN 60730		
Protection class	I	according to EN 60730 (for incorporation in		

class I)

#### **Options**

- 1) Ventilation of outlet nozzle to drain downstream tubing completely. Different lengths of breather tube on request.
- 2) Regulation screw for vernier adjustment of flow.
- 3) Different in- and outlet nozzels and boiler sealings on request



### BAFA.NL